Spezifikation für Freigabe / specification for release

Kunde / customer :

Artikelnummer / part number : 74456122

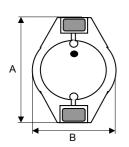
Bezeichnung: SMD-SPEICHERDROSSEL WE-PD 4

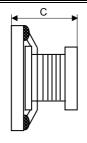
description: POWER-CHOKE WE-PD 4

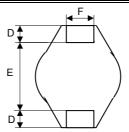


DATUM / DATE : 2006-09-27

A Mechanische Abmessungen / dimensions :







18,00

	Typ L	
Α	12,7 ± 0,2	mm
В	10,0 ± 0,2	mm
С	5,0 ± 0,3	mm
D	2,4 ± 0,2	mm
Е	7,6 ± 0,3	mm
F	2,0 ref.	mm

=Marking

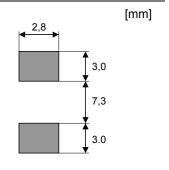
peak current Eigenres.-Frequenz /

self-res.-fequency

B Elektrische Eigenschaften / electrical properties :

Eigenschaften /	Testbedingungen /		Wert / value	Einheit / unit	tol.
properties	test conditions		Weit/ Value	Limitate / drift	ō.
Induktivität /	100 kHz / 0,1V	1	22,0	μH	±20%
inductance	100 KH2 / 0,1V	L	22,0	μιι	120 /0
DC-Widerstand /	@ 20°C	D	71,0	mO	ti en
DC-resistance	@ 20°C	R _{DC typ}	7 1,0	mΩ	typ.
DC-Widerstand /	@ 20°C	D	95.0	mO	may
DC-resistance	@ 20 C	R _{DC max}	95,0	mΩ	max.
Nennstrom /	ΔT =40 K	1	2,600	Α	max.
rated current	Δ1 -40 K	IDC	2,600	A	IIIax.
Sättigungsstrom /	ΔL/L <10%	1	3,100	۸	ti en
neak current	AL/L ~10%	sat	3,100	Α	typ.

SRF



C Lötpad / soldering spec. :

D Prüfgeräte / test equipment :

HP 4274 A für/for L und/and Q

HP 34401 A für/for I_{DC} und/and R_{DC}

E Testbedingungen / test conditions :

Luftfeuchtigkeit / humidity:

MHz

33% +20°C

Umgebungstemperatur / temperature:

typ.

F Werkstoffe & Zulassungen / material & approvals :

G Eigenschaften / general specifications :

Basismaterial / base material: Ferrit/ferrite

Draht / wire: 2 UEWF 155°C

Sockel / Base UL94-V0

Endoberfläche / finishing electrode 100% Sn

Anbindung an Elektrode / soldering wire to plating Sn/Cu - 97/3%

Betriebstemp. / operating temperature: -40°C - + 125°C
Umgebungstemp. / ambient temperature: -40°C - + 85°C
It is recommended that the temperature of the part does
not exceed 125°C under worst case operating conditions.

Freigabe artailt / general release:	Kunde / customer			
Freigabe erteilt / general release:				
Datum / date	Unterschrift / signature			
	Würth Elektronik			
		SSt	Version 2	2006-09-27
		MST	Version 1	2004-10-11
Geprüft / checked	Kontrolliert / approved	Name	Änderung / modification	Datum / date

Würth Elektronik eiSos GmbH & Co. KG

Spezifikation für Freigabe / specification for release

Kunde / customer :

Artikelnummer / part number : 74456122

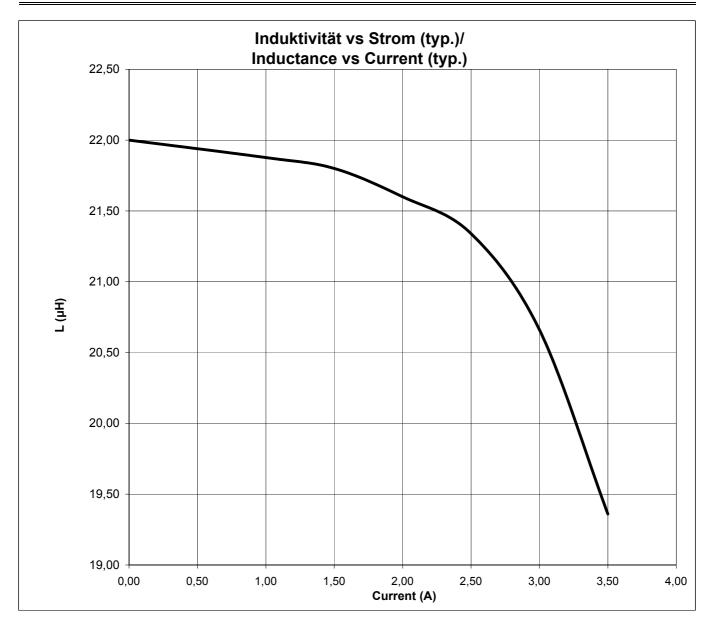
Bezeichnung: SMD-SPEICHERDROSSEL WE-PD 4

description : POWER-CHOKE WE-PD 4



DATUM / DATE : 2006-09-27

H Induktivitätskurve / Inductance curve :



Freigabe erteilt / general release:	Kunde / customer			
Treigabe ertelit / general release.				
Datum / date	Unterschrift / signature			
	Würth Elektronik			
_		SSt	Version 2	2006-09-27
		MST	Version 1	2004-10-11
Geprüft / checked	Kontrolliert / approved	Name	Änderung / modification	Datum / date

Würth Elektronik eiSos GmbH & Co. KG

D-74638 Waldenburg · Max-Eyth-Strasse 1 - 3 · Germany · Telefon (+49) (0) 7942 - 945 - 0 · Telefax (+49) (0) 7942 - 945 - 400 http://www.we-online.com

Spezifikation für Freigabe / specification for release

Kunde / customer :

Artikelnummer / part number : 74456122

Bezeichnung: **SMD-SPEICHERDROSSEL WE-PD 4**

description: **POWER-CHOKE WE-PD 4**

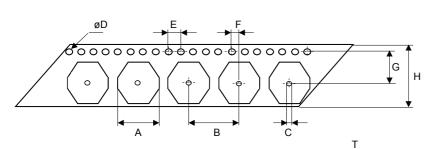




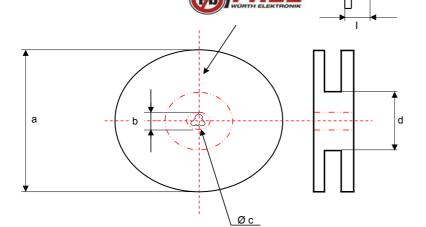
DATUM / DATE : 2006-09-27

WÜRTH ELEKTRONIK

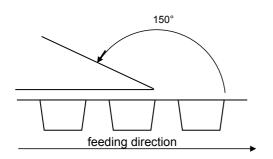
I Rollenspezifikation / tape and reel specification :



Gurtspezifikation / Tape specification:				
Α	10,4 ± 0,1	mm		
В	16,0 ± 0,1	mm		
С	1,50 min.	mm		
D	1,55 ± 0,05	mm		
Е	4,00 ± 0,1	mm		
F	2,00 ± 0,1	mm		
G	11,5 ± 0,1	mm		
Н	24,0 ± 0,3	mm		
I	5,30 ± 0,1	mm		
J	13,2 ± 0,1	mm		
Т	0,40 ± 0,05	mm		



Rollenspezifikation / Reel specification:			
а	330,0 ± 2,0	mm	
b	21,00 ± 0,8	mm	
С	13,00 ± 0,5	mm	
d	50,00 ± 2,0	mm	



The force for tearing off cover tape is 20 to 70 grams in arrow direction

Freigabe erteilt / general release:	Kunde / customer			
rreigabe ertelit / gerieral release.				
Datum / date	Unterschrift / signature			
	Würth Elektronik			
		SSt	Version 2	2006-09-27
		MST	Version 1	2004-10-11
Geprüft / checked	Kontrolliert / approved	Name	Änderung / modification	Datum / date

This electronic component has been designed and developed for usage in general electronic equipment. Before incorporating this component into any equipment where higher safety and reliability is especially required or if there is the possibility of direct damage or injury to human body, for example in the range of aerospace, aviation, nuclear control, submarine, transportation, (automotive control, train control, stip control), transportation signal, disaster prevention, medical, public information network etc, Würth Elektronik eiSos GmbH must be informed before the design-in stage. In addition, sufficient reliability evaluation checks for safety must be performed on every electronic component which is used in electrical circuits that require high safety and reliability functions or performance

Würth Elektronik eiSos GmbH & Co.KG