

Version 2006March20

Copyright 2006 JD Sleep

Permission refused for posting/serving this file from any site other than www.generalguitargadgets.com

## **Bill of Materials**

## Resistors (1/4 watt rating)

1 - 100 ohm

6 - 1k

4-10k

1 - 15k

1 - 47k

6 - 220k

2 - 1M

### Pots (1/4 watt or higher rating)

6 – 5k linear (EQ Band Controls)

1 - 250k linear (Gain)

#### **ICs**

2 - TL074

### **Capacitors (minimum 16 volt rating)**

2 −150pF film or ceramic

1-0.001uF film

1 - 0.0022uF film

1 - 0.0039uF film

1 - 0.0082 uF film

1-0.018uF film

1-0.027uF film

1-0.033uF film

1-0.047uF film

1 - 0.1uF film

1-0.22uF film

1-0.39uF film

1-0.82uF film

5 – 10uF aluminum electrolytic

#### Other

1-1N4005 diode

1 - 3PDT or DPDT heavy duty foot switch (bypass)

(bypass) 1 mana ayan

1 – mono quarter inch jack

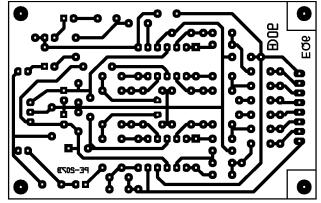
1 – stereo quarter inch jack

9v battery snaps & holder and/or DC jack knobs, Copper-clad board, etchant, or

perfboard

24 gauge stranded wire

Enclosure



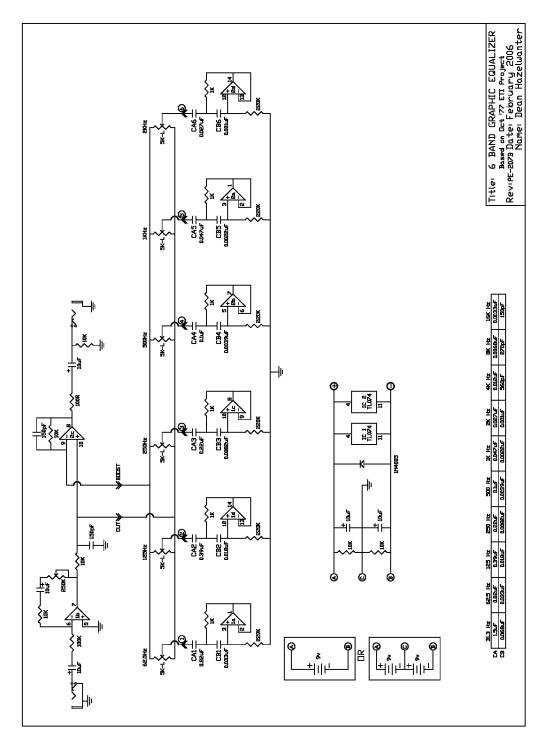
Box size 8.1cm x 5.2cm



Version 2006March20

Copyright 2006 JD Sleep

Permission refused for posting/serving this file from any site other than www.generalguitargadgets.com

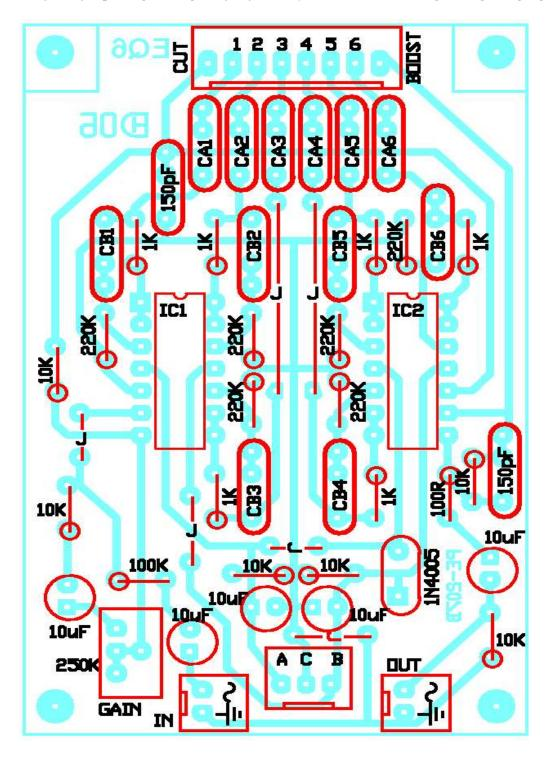




Version 2006March20

Copyright 2006 JD Sleep

Permission refused for posting/serving this file from any site other than www.generalguitargadgets.com





Version 2006March20 Copyright 2006 JD Sleep Permission refused for posting/serving this file from any site other than www.generalguitargadgets.com

## **Notes**

- This project is based on a 10 band October 1977 project from ETI (Electronics Today International).
- The center frequency of each band is determined by 2 caps, CA and CB. The schematic shows a table with values of CA and CB for various the center frequencies.
- This layout is for a 6 band equalizer. If you want to have a 5 band EQ instead, just don't populate the CA, CB and pot positions for one of the channels. The first channel (62.5Hz) has very little effect with a 6 string, but would be more useful with a 7 string.
- This project can be powered with a single 9v battery. It is not recommended to power it with an AC adapter if that AC adapter also is powering other effects connected to this EQ. It can also be powered with a bi-polar (+/-) 9v supply for increased headroom. Refer to the schematic for power supply connection details.
- Current draw with a single 9v supply is 12.6 mA.