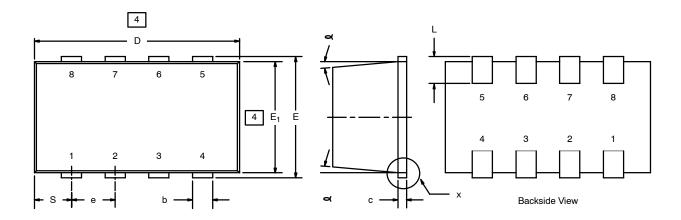
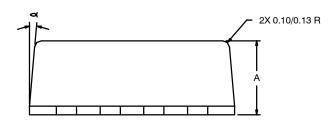
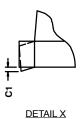


## 1206-8 ChipFET®







## NOTES:

- 1. All dimensions are in millimeaters.
- 2. Mold gate burrs shall not exceed 0.13 mm per side.
- Leadframe to molded body offset is horizontal and vertical shall not exceed
- 4. Dimensions exclusive of mold gate burrs.
- 5. No mold flash allowed on the top and bottom lead surface.

	MILLIMETERS			INCHES		
Dim	Min	Nom	Max	Min	Nom	Max
Α	1.00	-	1.10	0.039	ï	0.043
b	0.25	0.30	0.35	0.010	0.012	0.014
С	0.1	0.15	0.20	0.004	0.006	0.008
c1	0	-	0.038	0	-	0.0015
D	2.95	3.05	3.10	0.116	0.120	0.122
E	1.825	1.90	1.975	0.072	0.075	0.078
E <sub>1</sub>	1.55	1.65	1.70	0.061	0.065	0.067
е	0.65 BSC			0.0256 BSC		
L	0.28	-	0.42	0.011	-	0.017
S	0.55 BSC			0.022 BSC		
4	5°Nom			5°Nom		
ECN: C-03528—Rev. F, 19-Jan-04						

Document Number: 71151

15-Jan-04