# Solid State Relays Industrial, 1-Phase DCS Types RD 0605 -D, RD 2001 -D, RD 3501 -D





- DC Solid State Relay
- Rated operational current: 1 and 5 ADC
- Operational voltage range: Up to 350 VDC
- Input range: 3 to 32 VDC
- Isolation: OPTO (input-output) 4000 VACrms

### **Product Description**

The DC switching relay is used in applications in which there is a need for fast switching of small DC loads with a high input/output isolation of more

than 4000 VACrms. The DC switching transistor relay always switches ON and OFF in accordance with the applied control voltage.

# Ordering Key RD 06 05 -D

Solid State Relay
Switching mode
Rated operational voltage
Rated operational current
Control voltage

## **Type Selection**

Switching mode	Rated operational voltage	Rated operational current	Control voltage
D: DC switching	06: 60 VDC 20: 200 VDC 35: 350 VDC	01: 1 ADC 05: 5 ADC	-D: 3 to 32 VDC

### **Selection Guide**

Rated operational voltage	Control voltage	Rated operational current 1 ADC	5 ADC
60 VDC	3 to 32 VDC		RD 0605 -D
200 VDC	3 to 32 VDC	RD 2001 -D	
350 VDC	3 to 32 VDC	RD 3501 -D	

# **General Specifications**

	RD 0605 -D	RD 2001 -D	RD 3501 -D
Operational voltage range	3 to 60 VDC	3 to 200 VDC	3 to 350 VDC
Off-state blocking voltage	≥ 60 VDC	≥ 200 VDC	≥ 350 VDC
Approval	CSA	CSA	CSA
CE-marking	Yes	Yes	Yes



# **Input Specifications**

	RD 2001 -D RD 3501 -D	RD 0605 -D
Control voltage range	3 to 32 VDC	3 to 32 VDC
Pick-up voltage	≤ 3 VDC	≤ 3 VDC
Drop-out voltage	≥ 1 VDC	≥ 1 VDC
Reverse voltage	≤ 32 VDC	≤ 32 VDC
Activating frequency	≤ 100 Hz	≤ 100 Hz
Input impedance	1 kΩ	1 kΩ
Response time pick-up @ V in ≥ 5 V	≤ 100 µs	≤ 100 µs
Response time drop-out	≤ 1 ms	≤ 1 ms
Input pulse rise and fall time	≤ 100 µs	no limit

# **Output Specifications**

	RD 2001 -D RD 3501 -D	RD 0605 -D
Rated operational current DC 1	1 A	5 A
Minimum operational current	1 mA	1 mA
Rep. overload current t=1 s	≤ 2 A	≤ 10 A (15A@80ms)
Off-state leakage current @ rated voltage	≤ 1 mA	≤ 1 mA
On-state voltage drop @ rated current	≤ 1.5 V	≤ 1.5 V

# **Thermal Specifications**

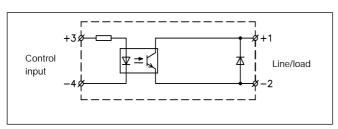
Operating temperature	-20° to +70°C (-4° to +158°F)
Storage temperature	-40° to +100°C (-40° to +212°F)
Junction temperature	≤ +150°C (+302°F)
R <sub>th</sub> junction to case	≤ 3 K/W
R <sub>th</sub> junction to ambient	≤ 15 K/W

# Insulation

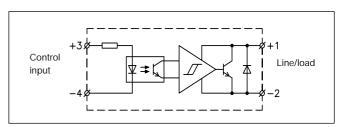
Rated isolation voltage Input to output	≥ 4000 VACrms
Rated isolation voltage Output to case	≥ 4000 VACrms
Insulation resistance Input to output	$\geq 10^{10} \Omega$
Insulation resistance Output to case	$\geq 10^{10} \Omega$
Insulation capacitance Input to output	≤ 8 pF
Insulation capacitance Output to case	≤ 50 pF

# **Wiring Diagrams**

### RD 2001-D RD 3501-D



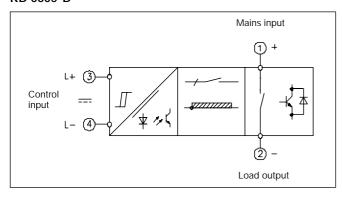
### RD 0605 -D



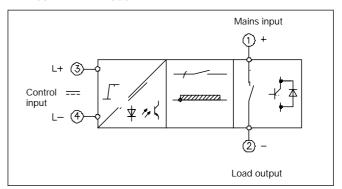


# **Functional Diagrams**

#### RD 0605-D

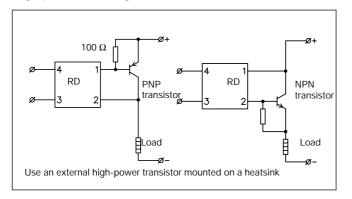


#### RD 2001-D RD 3501-D

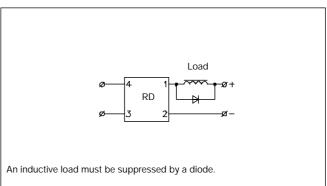


# **Applications**

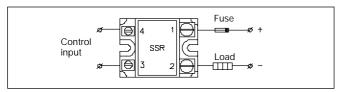
#### High-power switching



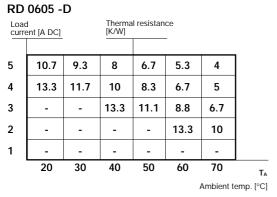
#### Inductive load



### Fusing



## **Heatsink Dimensions**



### **Heatsink Selection**

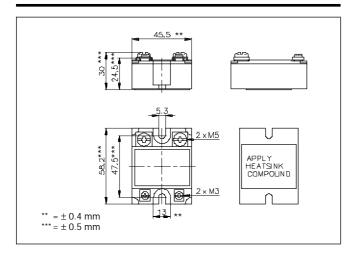
Carlo Gavazzi Heatsink (see Accessories)	Thermal resistance
No heatsink required	R <sub>th s-a</sub> > 12.5 K/W
RHS 100 Assy	3.0 K/W

Compare the value found in the current versus temperature chart with the standard heatsink values and select the heatsink with the next lower value.

Frequency = 0 to 10 Hz. Types RD 2001-D and RD 3501-D require no heatsinking.



# **Dimensions**



# **Housing Specifications**

Weight	Approx. 110 g
Housing material	Noryl GFN 1, black
Base plate	Aluminium
Potting compound	Polyurethane
Relay Mounting screws Mounting torque	M5 ≤ 1.5 Nm
Control terminal Mounting screws Mounting torque	M3 x 6 ≤ 0.5 Nm
Power terminal Mounting screws Mounting torque	M5 x 6 ≤ 2.4 Nm

## **Accessories**

Protection cover Heatsinks DIN rail adapter Varistors Fuses For further information refer to "General Accessories".